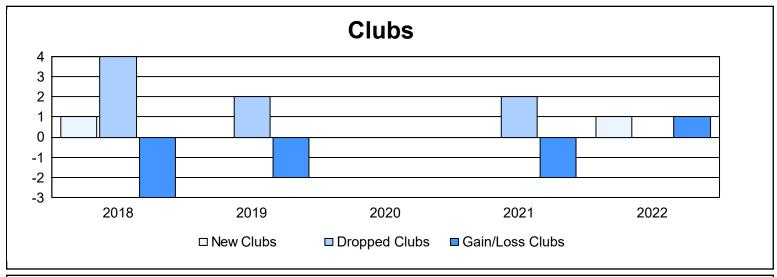
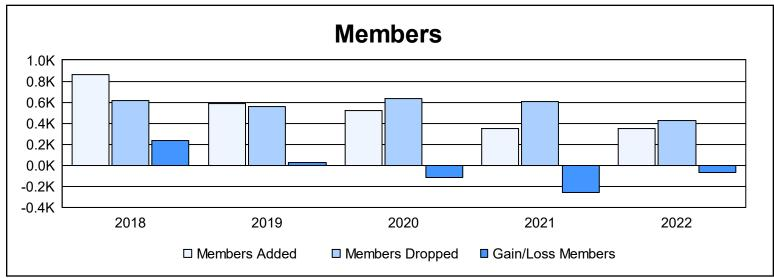
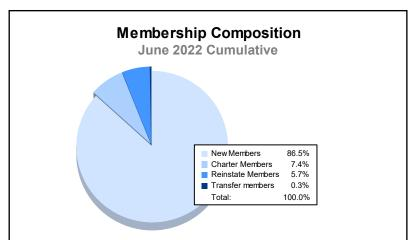
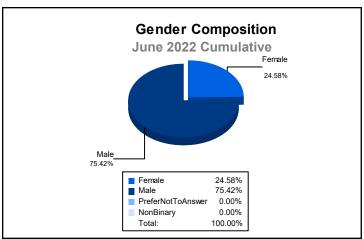
District 354 E As of June 2022 Cumulative

Year	New Clubs	Dropped Clubs	Gain/ Loss Clubs	New Members	Charter Members	Reinstate Members	Transfer Members	Total Member Added	Total Members Dropped	Gain/ Loss Members
2017-2018	1	4	-3	785	35	13	25	858	619	239
2018-2019	0	2	-2	556	2	20	7	585	560	25
2019-2020	0	0	0	485	4	20	9	518	634	-116
2020-2021	0	2	-2	330	1	14	2	347	610	-263
2021-2022	1	0	1	302	26	20	1	349	421	-72
Average	0	2	-1	492	14	17	9	531	569	-37









MBR0065 Page 2 of 2 9/12/2022 2:34:42PM